TF25+ (LCD) RS485 Modbus


Cable temperature sensor



Datasheet

Subject to technical alteration Issue date: 13.05.2024 • A140





» APPLICATION

Cable sensor for temperature measurement in HVAC applications. In conjunction with a thermowell pocket suitable for temperature measurement in duct applications. Designed for control and monitoring applications.

» TYPES AVAILABLE

Cable sensors optional with LCD -50..+160 °C - active RS485 Modbus

- TF25+ (LCD) RS485 Modbus T160 050.06 L1000
- TF25+ (LCD) RS485 Modbus T160 100.06 L1000

mounting length 50/100/150/200/250 mm

» SECURITY ADVICE – CAUTION

The installation and assembly of electrical equipment should only be performed by authorized personnel.



The product should only be used for the intended application. Unauthorised modifications are prohibited! The product must not be used in relation with any equipment that in case of a failure may threaten, directly or indirectly, human health or life or result in danger to human beings, animals or assets. Ensure all power is disconnected before installing. Do not connect to live/operating equipment.

Please comply with

- Local laws, health & safety regulations, technical standards and regulations
- Condition of the device at the time of installation, to ensure safe installation
- This data sheet and installation manual

» PRODUCT TESTING AND CERTIFICATION



Declaration of conformity The declaration of conformity of the products can be found on our website <u>https://www.thermokon.de/direct/en-gb/categories/tf25plus</u>

»NOTES ON DISPOSAL



The crossed-out wheelie bin symbol indicates that the product or removable batteries must not be disposed of with household or commercial waste. Within the EU, you are legally obliged to dispose of the product separately and appropriately in accordance with the national laws of your country. Alternatively, please contact your supplier or Thermokon Sensortechnik GmbH. Further information can be found at: www.thermokon.com

» BUILD-UP OF SELF-HEATING BY ELECTRICAL DISSIPATIVE POWER

Sensors with electronic components always have a dissipative power, which affects the temperature measurement of the ambient air. The dissipation in active temperature sensors shows a linear increase with rising operating voltage. This dissipative power has to be considered when measuring temperature. In case of a fixed operating voltage $(\pm 0, 2 \text{ V})$ this is normally done by adding or reducing a constant offset value.

Thermokon transducers can be operated with variable operating voltages. The transducers are set at the factory with a reference operating voltage of 24 V =.

At this voltage, the expected measuring error of the output signal will be the least. Other operating voltages, can cause a measurement deviation changing power loss of the sensor electronics.

A recalibration can be carried out directly on the unit or via a software variable (app or bus).

Remark: Occurring draught leads to a better carrying-off of dissipative power at the sensor. Thus temporally limited fluctuations might occur upon temperature measurement.

»USE ENCLOSURE WITH UV AND WEATHER RESISTANCE

After some time, outdoor mounted plastics can lose their color and quality. Therefore, all USE housings are made of special white polycarbonate (PC). The light-stable colorants and additives are used to achieve optimum protection of the polymer while maintaining color stability. The titanium dioxide used is specially developed for polycarbonate and offers excellent UV protection through the reflection of the entire light spectrum including the UV component by 340 nm. This effectively counteracts the otherwise occurring photochemical polymer degradation. The colors stay full for a long time without fading. The material is also resistant to cold and frost.

» TECHNICAL DATA

Measuring values	temperature				
Output voltage	010 V or 05 V, min load $10k\Omega$ (live-zero configuration via Thermokon USEapp)				
Network technology	RS485 Modbus, RTU, Fail-safe Biasing required				
Power supply	1535 V = or 1929 V ~ SELV With alternating voltage, the correct polarity must be ensured				
Power consumption	max. 2,3 W (24 V =) max. 4,3 VA (24 V ~)				
Output signal range temp. *Scaling analogue output	default setting: -20+80 °C selectable from 8 temperature ranges -50+50 -20+80 -15+35 -10+120 0+50 0+100 0+160 0+250 °C, optionally configurable via Thermokon USEapp				
Operating temperature range * Max. permissible operating temperature	sensor pocket -50+160 °C optional -50+250 °C (T250)	enclosure -35+70 °C		mounting base -35+90 °C	
Accuracy temperature	±0,5 K (typ. at 21 °C)				
Display (optional)	LCD, as measured value display, with RGB-backlight illumination, display can be parameterized via Thermokon NOVOSapp				
Enclosure	enclosure USE-M, PC, pure white, with removable cable entry				
Protection	enclosure IP65 according to EN 60529	sensor pocket IP65 according to EN 60529, SI-Protection, 16-point pressed, optional, Rolled: IP67 according to EN 60529 with SI-Protection			
Cable entry	M25, for wire max. Ø=7 mm, seal insert for fourfold cable entry				
Connection electrical	Mainboard removable plug-in terminal, max. 2,5 mm ²		Plug-in card removable plug-in terminal, max. 1,5 mm ²		
Pocket	stainless steel V4A, Ø=6 mm, mounting length: 50 100 150 200 250 mm, tension spring (optional)				
Ambient condition	max. 85% rH short term condensation				
Notes	PE connection wire available (please request)				



When several BUS devices are supplied by one 24 V AC voltage supply, it is to be ensured that all "positive" operating voltage input terminals (+) of the field devices are connected and all "negative" operating voltage input terminals (-) (=reference potential) are connected (in-phase connection of field devices). In the case of reversed polarity at one field device, a supply voltage short-circuit would be caused by that device.

The consequential short-circuit current flowing through this field my cause damage to it. Therefore, pay attention to correct wiring.

» CONFIGURATION



The Thermokon bluetooth dongle with micro-USB (Item No.: 668262) is required for communication between USEapp and USE-M / USE L products. Commercial bluetooth dongles are not compatible.

Application-specific reconfiguration of the devices can be carried out using the Thermokon USEapp. The configuration is carried out in the voltage-supplied state.

The configuration-app and the app description can be found in the Google Play Store or in the Apple App Store.

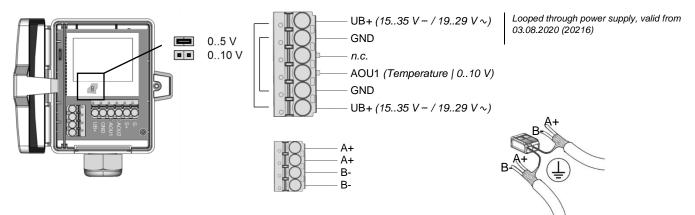
» APPLICATION NOTICE

The Bluetooth dongle snaps into the socket easily. When removing, please fix the plug-in card (option PCB) so that it is not unintentionally pulled out.

»CONNECTION PLAN

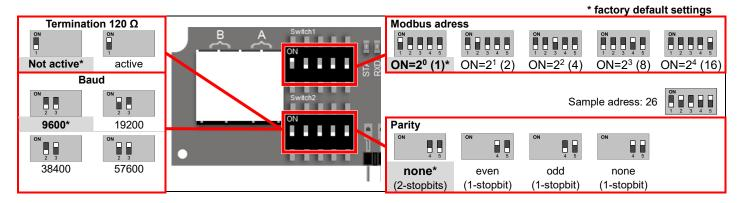
If the RS485 cable is looped through, connect both cable shields using the enclosed 2-pol. Connect terminal as shown. To change the output voltage range (default 0..10 V to 0..5 V) via jumper, the display must be removed from the board first.

TF25+ (LCD) RS485



» DIP SWITCHES, PLUG-IN CARD

The modbus address of the device is set in the range of 1 ... 31 (binary encoded) using a 5-pole DIP switch. With address 0 via DIP, an extended address range (32..247) is available via USEapp.





Modbus addresses:

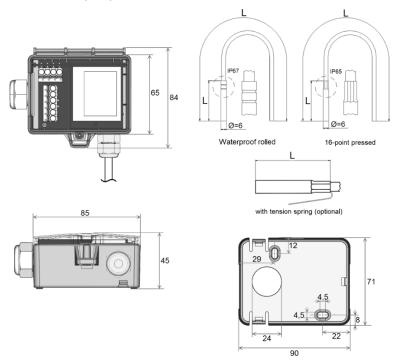
USE-RS485 Modbus Interface

A detailed description of the Modbus addresses can be found under the following link: \rightarrow **Download**

	Register 400 = 1 (Unit SI)	Register 400 = 2 (Unit Imperial)
Address Access Description	Resolution / Unit	Resolution / Unit
0 R Temperature	SI 0.1 °C	Imperial 0.1 °F

Thermokon Sensortechnik GmbH, Platanenweg 1, 35756 Mittenaar, Germany · tel: +49 2778 6960-0 fax: -400 www.thermokon.com · email@thermokon.com TF25+_(LCD)_RS485_Modbus_Datasheet_en © 2024

» DIMENSIONS (MM)



»ACCESSORIES (INCLUDED IN DELIVERY)

Mounting base Mounting kit universal • Cover screw + screw cover• 2 Rawlplugs • 2 Screws (countersunk head) • 2 Screws (rounded head)	Item No. 631228 Item No. 698511
»ACCESSORIES (OPTIONAL)	
RS485 Biasing Adapter	Item No. 811378
Bluetooth dongle	Item No. 668262
Converter RS485 Modbus-USB incl. driver CD	Item No. 668293
USB RS485 Modbus RTU Logger	Item No. 809917
Mounting flange MF6DS	Item No. 669016
Mounting flange MF6 (brass)	Item No. 003407

Thermowell pockets stainless steel / brass for sensors with pocket Ø=6 mm

length	50 mm	100 mm	150 mm
THMSDS	610995	611008	611015
THVADS	611152	611817	611824
110 //	1 1 11 11		TUNCODO

MS-thermowell pocket (brass, suitable up to 16 bar) type THMSDS <xx>. VA-thermowell pocket (stainless steel, suitable up to 40 bar) type THVADS <xx>.